

Product Catalog



Construction Equipment





Green Concrete Saw - 250mm

\$2,595.00

Model: MFG10-4U

Engine: Honda GX160, U Series, EPA Approved

Power: 4.0kW, 5.5HP Fuel Type: Petrol

Cutting Depth: 82.6mm (3.25")
Blade Diameter: 250mm (10")
Depth Adjustment: Handle Rotation

Weight NW: 50kg

\$89.95



Green Concrete Blade - 250mm

Model: 10GC Diameter: 250mm (10") Arbor Size: 15.88mm



Plate Compactor - 62kg

\$1,475.00

Model: MS60-4 Engine: Honda GX160

Engine Type: Air-Cooled, 4 cycle, single

cylinder

Power: 4.0kW, 5HP Fuel type: Petrol Frequency: 5600vpm Centrifugal Force: 10.5kN Travel Speed: 40cm/s Efficiency: 450m²/h

Plate Size : 50 x 36cm (20 x 14") Size: 108 x 40 x 80cm (43 x 16 x 31")


Weight NW: 62kg

Note: Photo Includes Options

MS60 Water Tank

Model: MS60 Water Tank


\$75.00



\$79.00

MS60 Trolley Wheel

Model: MS60 Trolley Wheel



\$35.00

MS60 Protective Frame

Model: MS60 Protective Frame



MS60 Rubber Matt

Model: MS60 Rubber Matt

\$105.00



Plate Compactor 83Kg

Model: MS90-4U Engine: Honda GX160 Engine Type: Air-Cooled, 4 cycle, single

cylinder


Power: 4.0kW, 5.5HP Fuel type: Petrol Frequency: 5500vpm Centrifugal Force: 13.0kN Compaction Depth: 30cm (12") **\$1,850.**00

Travel Speed: 40cm/s Efficiency: 660m²/h

Plate Size : 53 x 50cm (21 x 20") Size: 110 x 83 x 50cm (43 x 33 x 20")

Weight NW: 83kg


Note: Photo Includes Options



\$75.00

MS90 Water Tank

Model: MS90 Water Tank



MS90 Trolley Wheel

Model: MS90 Trolley Wheel

\$45.00



Plate Compactor 93Kg

Model: MS100-4U Engine type: Honda GX160, U Series,

EPA Approved
Power: 4.0kW, 5.5HP
Fuel type: Petrol
Frequency: 7000vpm
Centrifugal Force: 19.8kN
Travel Speed: 45cm/s

Efficiency: 770m²/h

Plate Size: 46 x 61cm (18 x 24")

Size: 110 x 46 x 66cm Weight NW: 93kg

Note: Photo Includes Options




\$1,725.00



\$39.00

MS100 Protective Frame

Model: MS100 Protective Frame



MS100 Lifting Hook

Model: MS100 Lifting Hook

\$30.00

\$30.00

MS100 Water Tank

Model: MS100 Water Tank

\$75.00



Plate Compacter - Reversible - 149Kg

\$2,995.00

Model: MSH160-4
Engine type: Honda GX160, U Series,
EPA Approved
Displacement: 4.0kW, 5.5HP
Fuel type: Petrol
Frequency: 4000vpm

Frequency: 4000vpm
Centrifugal Force: 30.5kN
Compaction Depth: 50cm
Travel Speed: 25 cm/s

Efficiency: 570m²/h

Travel: Forward, On the Spot, Reverse Plate Size: 73×37 cm (29×15 "), With Plate Extension 73×50 cm (29×20 ") Size: $86 \times 57 \times 93$ cm

Weight NW: 149kg

Note: Photo Includes Options



MS160 Trolley Wheel

Model: MSH160 Trolley Wheel

\$60.00



Plate Compacter - Reversible - 355Kg

\$5,495.00

\$2,450.00

Model: MS330-1
Engine: Kipor 186
Power: 6.6kW, 9.0HP
Starting: Electric Start
Fuel Type: Diesel
Frequency: 3750vpm
Centrifugal Force: 38kN
Compaction Depth: 90cm
Travel Speed: 0-35 cm/s
Efficiency: 650m²/h
Travel: Forward, On the Spot, Reverse

Travel: Forward, On the Spot, Reverse Plate Size: 89 x 67cm (35 x 26")

Size: 178 x 67 x 90cm Weight NW: 355kg Forward and Reverse, as well as on the spot compaction

Easy to reach located controls

Lusy to react rocated controls

Large shock mounts reduce vibration to

handle

Heavy-duty shock mounts reduce vibra-

tion to the upper deck

Wear-resistant base plates extend life, open design reduces dirt build up Centrally-located lifting bar allows easy transportation in and out of trenches Semi covered protection cage protects the plate from accidental job-site damage

Heavy duty industrial throttle control is

available as standard

Fully sealed battery cover for electric

starter type



Brick Saw - 125mm

Model: MB14P-4U

Engine: Honda GX160, U Series,

EPA Approved
Power: 4.0kW, 5.5HP
Fuel type: Petrol
Cutting Depth: 125mm
Length of Cut: 420mm
Blade Diameter: 350mm
Size: 96 x 45 x 73cm
Weight NW: 114kg

MB14 is an ideal, long term, portable brick saw for pavers, bricks and tiles, with a fold-away stand suitable for all work site work. Powered by a Honda GX160 motor.

Features:

Cutting head supported by bearing allows the head to be positioned at any

cutting depth

Water hose connection is available as

standard part

Throttle control is available at an easy to

reach location

Handle grips offer comfortable operation Dual belt drive ensures reliable power

transmission

Wheeled for easy move to different

working sites





Power Trowel - Walk Behind - 910mm

\$**2,495.**00

Model: MT36-4U

Engine: Honda GX160 U type (EPA) Engine Type: Air-Cooled, 4 cycle, Single

Cylinder

Power: 4.0kW, 5.5HP Fuel Type: Petrol

Rotor Diameter: 910mm (36") Guard Diameter: 940mm (37")

Weight NW: 90kg

Included: One Set of Finishing Blades

Low maintenance and long life design. Ideal 36" diameter trowel for running pans, combination blades or finishing blades. Heavy type design.

MT36 Finishing Blade -152 x 356mm

Model: MT36 FB Material: Spring Steel Thickness: 2mm

Size: 152 x 356mm (6 x 14")

Quantity: 4

\$49.00

MT36 Super Blue Combination Blade -203 x 356mm

Model: MT36 SBCB Material: Spring Steel Thickness: 2mm

Size: 203 x 356mm (8 x 14")

Quantity: 4

\$60.00

Finishing Blade -152 x 356mm Model: MT36 SBFB

MT36 Super Blue

Material: Spring Steel Thickness: 2mm

Size: 152 x 356mm (6 x 14")

Quantity: 4

\$69.00

MT36 Pan - 940mm

Model: MT36 Pan Material: Steel Thickness: 3mm Diameter: 940mm (37")

\$99.00

MT36 Lifting Hook

Model: MT36 Lifting Hook

\$35.00



Power Trowel - Walk Behind - 1170mm

\$3,995.00

Model: MT46-4U

Engine: Honda GX270, EPA Approved Engine Type: Air-Cooled, 4 Cycle, Single

Cylinder

Power: 6.6kW, 9.0HP Fuel type: Petrol

Rotor Diameter: 1170mm (46") Guard Diameter: 1210mm (47.5")

Weight NW: 132Kg

Included: One Set of Finishing Blades

Low maintenance and long life design. Ideal 46" diameter trowel for running pans, combination blades or finishing blades. Heavy type design.

MT46 Finishing Blade - 152 x 457mm

Model: MT46 FB Material: Spring Steel Thickness: 2mm

Size: 152 x 457mm (6 x 18")

Quantity: 4

\$65.00

MT46 Super Blue Combination Blade -203 x 457mm

Model: MT46 SBCB Material: Spring Steel Thickness: 2mm

Size: 203 x 457mm (8 x 18")

Quantity: 4

\$95.00



\$79.65

MT46 Pan - 1194mm

MT46 Super Blue

Finishing Blade -

152 x 457mm

Model: MT46 SBFB

Thickness: 2mm

Quantity: 4

Material: Spring Steel

Size: 152 x 457mm (6 x 18")

Model: MT46 Pan Material: Steel Thickness: 3mm

Diameter: 1194mm (47")

\$165.00

MT46-4U Optional Lifting Hook

\$30.00

Model: MT46-4U OLH







Concrete Mixer - Mini - 125L

\$499.00

Model: MX15-1
Power: 0.42kW, 0.57HP
Mixed Batch Volume: 90L
Drum Volume: 125L
Size: 125 x 115 x 80cm
Packaging Size: 85 x 72 x 43cm
Weight NW: 66kg

Designed for economy usage with quick and easy assembly

Features:

Special casting gearing ring made in one

Foldable frame for easy stock and

transportation

Solid frame for high stability Large 240mm diameter wheels for stability and maneuverability

Large drum diameter for excellent mixing

results

Swivels and tilts 360 degrees for easy

and complete discharge

Driving shaft mounted on sealed

bearings



Concrete Mixer - 350L

\$3,495.00

Engine: Honda GX160, U Series, EPA Approved

Model: MX90-4U

Power: 4.0kW, 5.5HP Mixed Batch Volume: 260L Drum Volume: 350L Size: 196 x 125 x 159cm Weight NW: 365kg

MX90-4 Trolley Kit With Four Wheels

\$285.00



Model: MX90 Trolley Kit



Surface Finishing Screed

\$1,785.00

Model: MCD-4U Engine: Honda GX35 Power: 1.2kW, 1.6HP Fuel type: Petrol Weight NW: 12.7kg

MCB-4 Screed Blade

MCB-6 Screed Blade

Model: MCB-6 Screed Blade

Length: 1.8m (6')

Weight NW: 4.36kg

Model: MCB-4 Screed Blade Length: 1.2m (4') Weight NW: 2.90kg

\$195.00

\$125.00

MCB-10 Screed Blade



Model: MCB-8 Screed Blade Length: 2.4m (8') Weight NW: 5.81kg

MCB-8 Screed Blade

Model: MCB-10 Screed Blade Length: 3.0m (10') Weight NW: 7.27kg

\$265.00

\$295.00



MCB-12 Screed Blade

MCB-14 Screed Blade



Model: MCB-12 Screed Blade Length: 3.7m (12') Weight NW: 8.72kg Model: MCB-14 Screed Blade Length: 4.3m (14') Weight NW: 10.16kg

\$359.00

\$395.00






MCB-16 Screed Blade

\$435.00

Model: MCB-16 Screed Blade Length: 4.9m (16')

Weight NW: 11.61kg



Portable Petrol Concrete Vibrator

\$1,259.00

Model: MBG

Engine: Honda GX35 Power: 1.2kW, 1.6HP Fuel type: Petrol

Frequency: 225Hz
Frequency of Flexible Shaft: 3000-

3600rpm

Powered by Honda 4 stroke petrol engine with comfortable backpack, MPG portable vibrator allows operators vibrating concrete around a site with an easy to use unit. No more need for electricity supply or separate drive unit



Vibrator Head - 32mm

\$159.00

Model: MPG3215 Vibrator Head Length: 1.5 meter

Diameter: 32mm Vibrator Amplitude: 1mm




Vibrator Head - 38mm

\$179.00

Model: MPG3815 Vibrator Head

Length: 1.5 meter Diameter: 38mm

Vibrator Amplitude: 1.2mm



Concrete Saw - 16"

\$2,695.00

Model: MF16-4

Engine: Honda GX390

Engine Type: Air-Cooled, 4 cycle, Single

Cylinder

Power: 9.6kW, 13HP Fuel Type: Petrol

Max. Cutting Depth: 14cm (5.5") Blade Size: 30-40cm (12-16") Depth Adjustable: Handle Rotation

Driving: Manual Push Water Tank: 35L

Dimensions: 155 x 60 x 95cm

Weight NW: 144kg Blade Sold Separately

Features:

Super-rigid box frame ensures straight cuts Japanese Shaft bearings for long service life Ergonomically designed, height adjustable

handles with comfortable grips

Easy crank for raising / lowering cutting

depth

Hinged front, lift up blade guard for easy

replacement

Rustless water tank provides an optimum flow and volume of water to the blade Throttle control as standard part



Concrete Saw Blade - 400mm

\$225.00

Model: 16GP Diameter: 400mm Centre Hole: 25.4mm

Teeth: 24

Standards: MPA-90605, UVV VGB49,

ISO90001

Rating: Professional





CONTACT US

Phone: 03 313 1415 Fax: 03 313 1495

Email: sales@GoodsDirect2U.co.nz **Web:** www. GoodsDirect2U.co.nz

Address: 589 Mount Thomas Road, RD1, Fernside New Zealand

Opening Hours: 9am - 5:00pm Mon-Fri 10am - 12am Sat.